

# **GMT MONTHLY MEMBERSHIP PROGRESS REPORT**

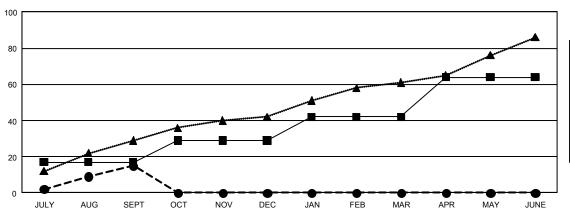
# **GAT Constitutional Area 7**

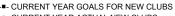
Results as of: 9/30/2024

### REPORT DOES NOT INCLUDE CLUBS IN UNDISTRICTED AREAS.

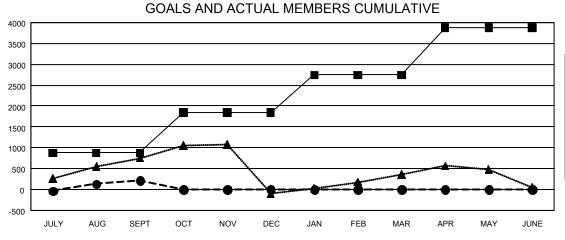
| Clubs                 |               |           |               | Members               |                           |                         |  |
|-----------------------|---------------|-----------|---------------|-----------------------|---------------------------|-------------------------|--|
| RESULTS FOR 2024-2025 |               |           |               | RESULTS FOR 2024-2025 |                           |                         |  |
| QUARTER               | NEW CLUB GOAL | NEW CLUBS | DROPPED CLUBS | QUARTER               | MEMBER GROWTH<br>NET GOAL | MEMBER GROWTH<br>ACTUAL | DROPPED<br>MEMBERS ACTUAL<br>(including transfers) |
| JULY/AUG/SEPT         | 17            | 15        | 20            | JULY/AUG/SEPT         | 877                       | 1,755                   | 1,313  |
| OCT/NOV/DEC           | 12            | 0         | 0             | OCT/NOV/DEC           | 969                       | 0                       | 0  |
| JAN/FEB/MAR           | 13            | 0         | 0             | JAN/FEB/MAR           | 898                       | 0                       | 0  |
| APR/MAY/JUNE          | 22            | 0         | 0             | APR/MAY/JUNE          | 1,134                     | 0                       | 0  |

## GOALS AND ACTUAL NEW CLUBS CUMULATIVE





•- CURRENT YEAR ACTUAL NEW CLUBS -- LAST YEAR ACTUAL NEW CLUBS



| <br>MEMBER     | GROWTH | NET | GOAI |
|----------------|--------|-----|------|
| <br>IVICIVIDER | GROWIN | INE | GUAL |

•- MEMBER GROWTH ACTUAL

▲- LAST YEAR MEMBERSHIP ACTUAL

| DROPPED CLUBS: 20 |       |
|-------------------|-------|
| DROPPED MEMBERS   |       |
| DECEASED          | 121   |
| CLUB CANCELLED    | 5     |
| OTHER             | 1,159 |
| TOTAL             | 1,285 |

| 527 CLUBS OF 1,901 ADDED 1 OR | GENDER DISTRIBUTION       |                                    |   |  |
|-------------------------------|---------------------------|------------------------------------|---|--|
| MORE NEW MEMBERS              | MALE<br>FEMALE            | 24,145 (56.07%)<br>18,896 (43.88%) |   |  |
| CLICK HERE FOR CUMULATIVE     | TOTAL FAMILY UNIT MEMBERS |                                    | ( |  |

**DUES** 

**MEMBERSHIP DATA** 

FAMILY MEMBERS PAYING HALF